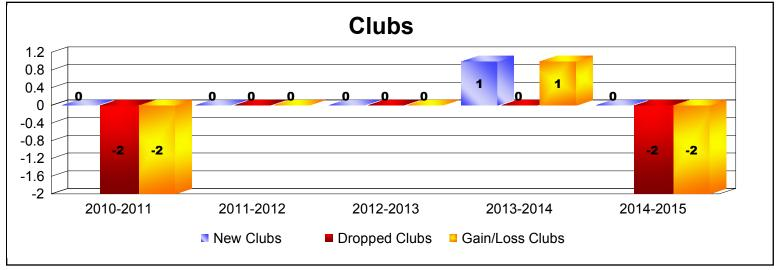
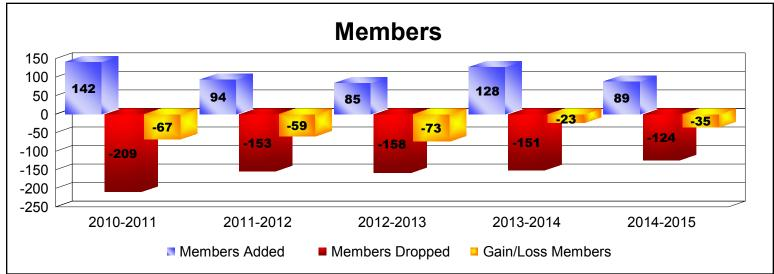
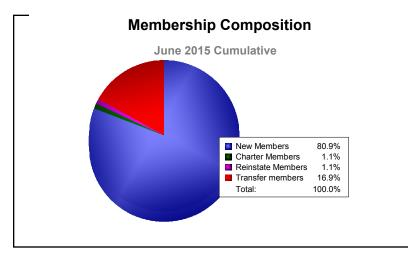
District 24 C

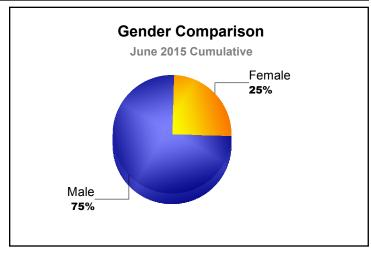
As of June 2015 Cumulative

Year	New Clubs	Dropped Clubs	Gain/ Loss Clubs	New Members	Charter Members	Reinstate Members	Transfer Members	Total Member Added	Total Members Dropped	Gain/ Loss Members
2010-2011	0	-2	-2	122	0	1	19	142	-209	-67
2011-2012	0	0	0	91	0	1	2	94	-153	-59
2012-2013	0	0	0	75	0	5	5	85	-158	-73
2013-2014	1	0	1	88	21	12	7	128	-151	-23
2014-2015	0	-2	-2	72	1	1	15	89	-124	-35
Average	0	-1	-1	90	4	4	10	108	-159	-51









MBR0065 Page 1 of 1 7/23/2015 9:07:50AM